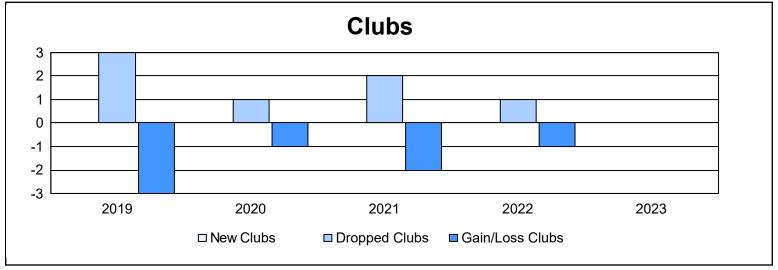
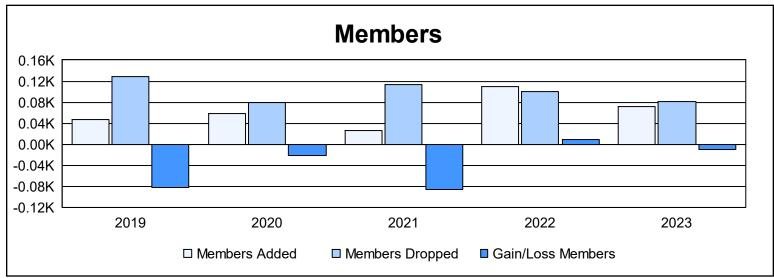
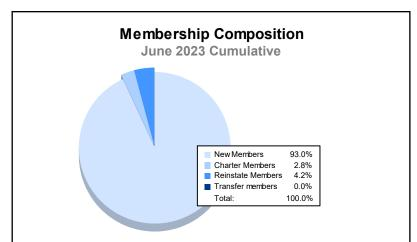
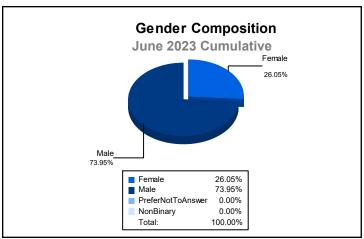
District 5M 3 As of June 2023 Cumulative

Year	New Clubs	Dropped Clubs	Gain/ Loss Clubs	New Members	Charter Members	Reinstate Members	Transfer Members	Total Member Added	Total Members Dropped	Gain/ Loss Members
2018-2019	0	3	-3	41	1	2	2	46	129	-83
2019-2020	0	1	-1	52	0	3	3	58	79	-21
2020-2021	0	2	-2	24	0	1	1	26	113	-87
2021-2022	0	1	-1	97	3	6	4	110	101	9
2022-2023	0	0	0	66	2	3	0	71	82	-11
Average	0	1	-1	56	1	3	2	62	101	-39









MBR0065 Page 2 of 2 2/9/2024 1:25:22PM